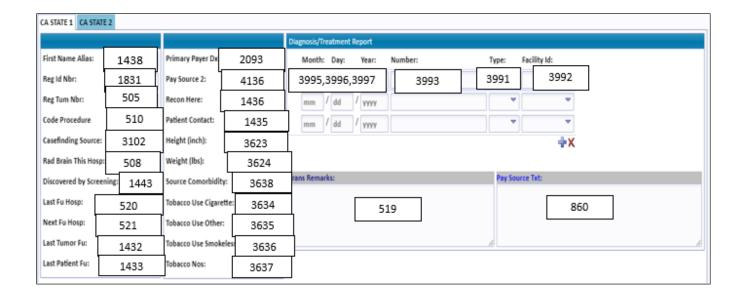
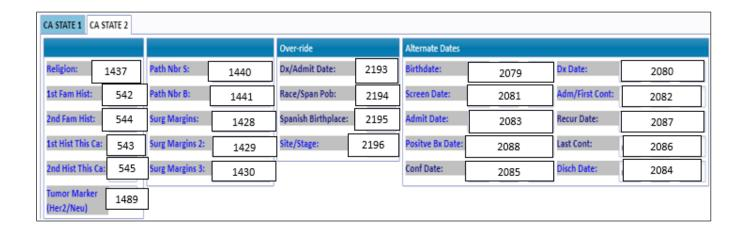
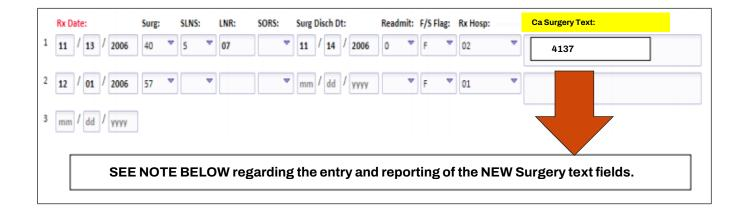
CRStar Insights

California State Screen Field Index Numbers

The purpose of this Insight is to provide the field index numbers for the state of CA screens in CRStar. These numbers may be used in all reports in CRStar.

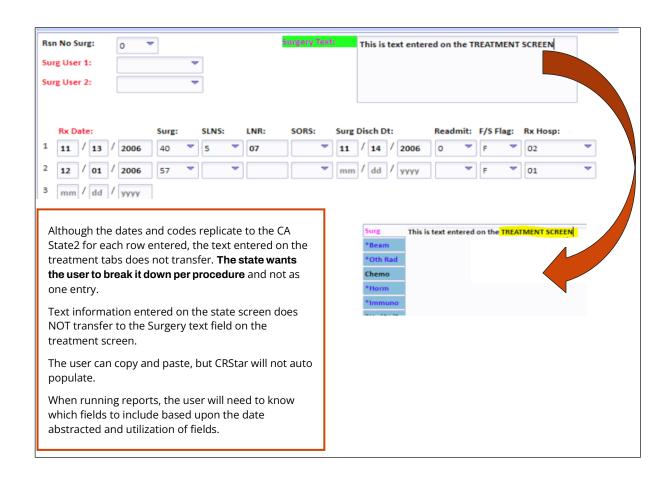






As of March 1, 2018, CRStar will handle surgery text differently within the abstract and exports. This change will require the user to run reports differently as of this date. The State of California requires three separate text fields instead of the singular field as in the past. The rationale is that for each surgical procedure performed, a unique text field be entered. Each of the text fields will allow 333 characters. If more than three surgical procedures are performed, it is necessary to fit the additional procedure's text in the 3rd position.

Data Item Name	CCR Identifier	NAACCR Identifier	Col Start	Col	Length	CCR Required from Reporting Facility Software
RX Text Surgery (1)	E1715	2610	12765	13097	333	yes*
RX Text Surgery (2)	E1716	2610	13098	13430	333	yes*
RX Text Surgery (3)	E1717	2610	13431	13763	333	yes*



Notice, the text is different between the treatment summary screen and the CA State 2 screen.



When exporting, the system will look for surgery text on the CA State screen2 and if the CA Surgery Text fields are blank, then the system will export the details from the surgery text from the Treatment tab. There is no need to resubmit older cases or re-abstract cases entered prior to March 2, 2018.

Support Available at www.mycrstar.com